

IC-746PRO



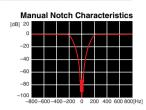
Digital Twin PBT

Only Icom brings you Twin Passband tuning! Tailor your IF passband with the Twin PBT by electronically shifting the upper and lower IF passbands. Depending on the use of the concentric knobs, you can either narrow the IF passband, or shift the entire passband to eliminate interfering signals.



Manual Notch Filter

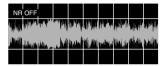
Interference management is not a problem with the Manual Notch filter. With it's incredible 70dB attenuation, the manual notch can eliminate a wide variety of QRM. The Automatic Notch Filter can track two or more interfering signals like Heterodynes and "Key uppers"!

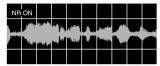


Digital Noise Reduction

By digitally manipulating the incoming signal, the DSP is able to reduce various types of noise and enhances the receive signal components. Providing an outstanding signal to noise ratio to give clean, clear audio.

Comparison of receive signal speaker output



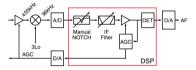


AGC Loop Management

Another first in this class of transceiver, the IC-746PRO incorporates a multiple AGC loop management system, which uses the DSP filtering to remove unwanted signals from the AGC control. This means, if an unwanted signal is removed using the DSP, the AGC will not be affected. In

other words, "No more pumping of the AGC!"

Also, the AGC is independently controllable for mode and the time settings. (Off, 0.1-6.0 or 8.0 sec.)

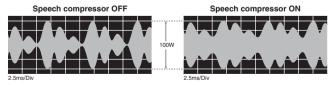


Microphone Equalizer

Bring Hi-Fidelity to the amateur airwaves. The Microphone Equalizer will change your RST from "59" to "Great Audio" and "Nice Signal". Adjust your audio for Bass and Treble characteristics to total 121 levels for all voice operation. The transmit filter width in SSB mode is selectable from 2.8/2.4/2.2kHz.The Rx tone control is also an equalizer for the received audio. As with the transmit audio, select the amount of Bass and Treble you need for the audio clarity you want.

Digital RF Speech Compression

Need more punch in your signal; the Icom Digital RF Speech Compression gives you all you need without fuss and noise. Great for breaking through QRM.



HF + 50MHz + 144MHz All Band Coverage

Covering all HF bands as well as 50MHz and 144MHz, the IC-746PRO all mode transceiver also includes a general coverage receiver from 0.03–60MHz and 108-174MHz* with full IF DSP capability.

* Specifications guaranteed 0.5–29.99, 50–54 and 144–148MHz only.

Continuous Duty at 100W-

The bipolar 2SC2694's are used to provide a clean 100 watts of output power for SSB, CW, RTTY and FM modes. (40W in AM). The die-case aluminum chassis and the variable speed cooling fan enables the IC-746PRO to transmit full power all the time*; the perfect companion for those digital mode contests.

 * On a 50 $\!\Omega$ load at room temperature.

32-bit DSP Techn Even Higher — To

Icom has taken the DSP technolog '756PRO series, and created a whole no IC-746PRO incorporates the 32-bit DSP for the most flexible signal enhancing, and into offered in this type of radio. So follow alone est features now available in the IC-746PR

Starting with the 32-bit DSP processor and 24-bit AD/DA converter, lcom enables the ham radio operator to create the listening environment that best suites the current band and operating conditions.

All Mode Digital Modulation and Demodulation

Let's start with the modulation and demodulation of the signals. For signal purity and clarity, an all mode digital PSN (Phase Shift Network) system has been incorporated into the DSP system. For transmit, this greatly reduces the intermodulation distortion, producing the highest quality transmit audio. While the PSN separates the signal from noise by phasing out noise and other unwanted signals.

IF Filter Shapes

Next is the IF filters. You will never have to purchase optional filters, with over 51 different filter widths, just dial in the width you want. Then select whether you want a sharp or soft filter shape for SSB and CW modes. For the Digital operators, your digital filters are separate from the SSB filters.

HF/50/144MHz ALL MODE TRANSCEIVER

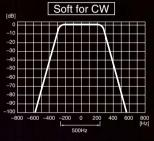
IC-746PRO

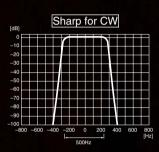


ology Takes You 144MHz!

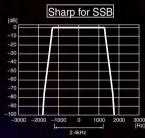
y introduced in the ew radio category. The eatures to create some of erference reduction everg as we describe the lat-











Mada	Passband width range		
Mode	50-500Hz	600-3600Hz	
SSB	10 types; 50Hz step	31 types; 100Hz step	
CW	10 types; 50Hz step		



Large, Multi-function LCD

The large multi-function LCD displays frequency, 9-character channel name, channel number, multi functional meter (includes S-meter, RF output, SWR and ALC level) and other operating status. The dot-matrix portion of the LCD shows the following items:



• Channel name • Function key assignment • Band Scope • RTTY decoder screen • Memory keyer contents • Graphical SWR scale

RTTY Demodulator and Decoder

The built-in RTTY demodulator and decoder reads baudot RTTY signals on the screen without turning on your PC or other gear. The RTTY tuning indicator helps critical tuning. The Twin Peak filter removes interfering QRM giving you a more accurate decoded message.



Ample CW Functions

Multi function electronic keyer, variable dot/dash ratio (2.8:1 to 4.5:1) and key speed (6-60 WPM), paddle polarity, bug key etc. CW pitch is adjustable (300 to 900Hz). Full break-in capability. Double key jacks – one each for front and rear panel.

Memory Keyer

4 channel memory keyer stores up to 50 characters with serial contest number auto-counter, morse cut number and auto repeat function. In addition, a user supplied external keypad* controls the memory keyer from your finger tips. * Not supplied by Icom.

Built-in Antenna Tuner -

The internal antenna tuner matches the HF and 50MHz bands automatically. After operating on a band for the first time, the tuner memorizes the selected antenna and preset point providing for very high speed tuning. 2 antenna connectors for HF and 50MHz bands and 1 for 144MHz band is equipped on the IC-746PRO.

SSB/CW Synchronous Tuning

You no longer have to worry about losing a CW signal while tuning with SSB mode. With the SSB/CW synchronous tuning, the frequency automatically shifts when you change modes.

Voice Squelch Control (VSC) Function -

The Voice Squelch Control function opens the squelch only when receiving a modulated voice signal.

Other Outstanding Features

• Triple band stacking register • 2 types of preamplifier (Regular and Higain) for HF and 50MHz bands, 1 for 144MHz band • 20dB RF attenuator • Level adjustable noise blanker (101 steps) • BPF function below 500Hz band width in SSB mode • 1/4 speed dial tuning function for SSB-data, CW and RTTY modes • 108 selectable DTCS and 50 selectable CTCSS with encoder/decoder • 1750Hz tone encoder • Optional high stability crystal unit, CR-338 • Up to 10 memo-pads temporarily store frequencies and modes • Quick split function with split lock function • \pm 9.99kHz RIT and Δ TX • Band edge beep • CI-V capability for PC control • VOX • Program, memory, select memory and Δ F scans • IF transmit audio monitor (SSB mode only; AF transmit audio monitor for the other modes) • 102 memory channels • 9600bps data terminal • AH-4 control circuits • Auto TS function • Optional voice synthesizer unit, UT-102 announces the operating frequency, mode and S-meter level • 1Hz tuning and indication



IC-746PRO

SPECIFICATIONS

	G	1-IVI-IV
roalionov oovoroao	(unit:	MU-/*

Frequency covera	ge (unit: MHz	·)*1 :	
Receive	0.030-	60.000*2	108.000-174.000*2
Transmit	1.800-	1.999	3.500- 3.999
	7.000-	7.300	10.100- 10.150
	14.000-	14.350	18.068- 18.168
	21.000-	21.450	24.890- 24.990
	28.000-	29.700	50.000- 54.000

144 000-148 000 Frequency coverage is depending on version *2 Some frequency ranges are not guaranteed

: USB, LSB, CW, RTTY, AM, FM Mode Number of memory Ch. : 102 (99 regular, 2 scan edges and 1 call) Antenna connector : SO-239×3 (2 for HF/50MHz and 1 for

144MHz bands: 50Ω) Temperature range : -10°C to +60°C; +14°F to +140°F

Frequency stability

Less than ±7ppm from 1 min. to 60 min. after power ON. After that, rate of stability change is less than ±1ppm at 25°C (+77°F). Temperature fluctuations (0°C to +50°C; +32°F to +122°F) less than ±5ppm.

 Frequency resolution : 1Hz

Power supply requirement: 13.8V DC ±15%

 Power consumption : Tx Max. power 234 Rx Standby 2 2A

Max audio 3 0A

 Dimensions : 287(W)×120(H)×316.5(D) mm; 115/16(W)×423/32(H)×1215/32(D) in projections not included)

: 9.0kg; 19lb 13oz : 8-pin DIN connector Weight (approx.)ACC 1 connector 7-pin DIN connector ACC 2 connector CI-V connector : 2-conductor 3.5 (d) mm (1/8")

· Mini DIN 6-pin DATA connector

TRANSMITTER SSB CW BTTY FM 5-100W Output power (continuously adjustable) AM 5-40W

PSN modulation Modulation system SSB ΔΜ Low power modulation FM Phase modulation

 Spurious emission : Less than -50dB (HF bands) Less than -60dB (50/144MHz band) : More than 40dB

 Carrier suppression Unwanted sideband suppression:

More than 55dB △TX variable range +9 99kHz

: 8-pin connector (6000) Microphone connector ELE-KEY connector 3-conductor 6.35(d) mm (1/4")

 KEY connector 3-conductor 6.35(d) mm (1/4") SEND connector Phono (RCA) : Phono (RCA) ALC connector

RECEIVER

· Receive system Triple conversion superheterodyne

system : 1st 64.455MHz Intermediate frequencies 2nd 455kHz

36kHz 3rd · Sensitivity (typical)

Frequency	SSB, CW, RTTY	AM	FM
Range (MHz)	(at 2.4kHz BW)	(at 6kHz BW)	(at 15kHz BW)
0.50-1.799	_	13µV	_
1.80-27.99	0.16μV* ¹	2μV*¹	_
28.0–29.99	0.16μV* ¹	2μV*¹	0.5µV*¹
50.0 -54.0	0.13µV*2	1µV*2	0.25µV*²
144.0-148.0	0.11uV*3	1uV*3	0.18µV*³

10dB S/N for SSB_CW_BTTY and AM_12dB SINAD for FM ¹Preamp 1 is ON, *²Preamp 2 is ON, *³Preamp is ON

Squelch sensitivity (Pre-amp: OFF):

SSB, CW, RTTY Less than 5.6µV Less than 1uV

FM Selectivity (representative value):

> SSB (BW: 2.4kHz) More than 2.4kHz/-6dB

Less than 3.2kHz/–40dB Less than 3.6kHz/–60dB Less than 4.3kHz/–80dB

More than 500Hz/-6dB CW (BW: 500Hz) Less than 700Hz/-60dB

RTTY (BW: 350Hz) More than 360Hz/-6dB Less than 650Hz/-60dB AM (BW: 6kHz) More than 6.0kHz/-6dB

Less than 15.0kHz/-60dB More than 12.0kHz/-6dB FM (BW: 15kHz) Less than 20.0kHz/-60dB · Spurious and image

More than 70dB (HF, 50MHz) More than 60dB (144MHz) rejection ratio (except IF through on 50MHz)

 AF output power More than 2.0W at 10% distortion (at 13.8V DC) with an 8Ω load RIT variable range +9.99kHz

PHONES connector

3-conductor 6.35 (d) mm (1/4") • EXT SP connector : 2-conductor 3.5 (d) mm (1/8")/8Ω

ANTENNA TUNER

:16.7-150Ω unbalanced*1 (HF bands) · Matching impedance 20-125Ω unbalanced*2 (50MHz band)

*1Less than VSWR 3:1; *2Less than VSWR 2.5:1 • Min. operating input power: 8W (HF bands)

15W (50MHz band) Tuning accuracy VSWR 1 5:1 or less : Less than 1.0dB (after tuning) Insertion loss

Supplied accessories:

Hand microphone

Spare fuses

 DC power cable • CW key plug

OPTIONS



All stated specifications are subject to change without notice or obligation.

IC-PW1 HF+50MHz 1kW LINEAR AMPLIFIER

Covers all HF and 50MHz bands, provides clean, stable 1kW output. Automatic antenna tuner and compact detachable controller are standard. 2 exciter inputs are available



AH-4 HF+50MHz AUTOMATIC ANTENNA TUNER

Covers 3.5-54MHz with a 7m (23 ft) or longer wire antenna



AH-2b ANTENNA ELEMENT

A 2.5m long antenna element for mobile operation with the AH-4. All amateur bands between 7-54 MHz can be matched



SP-20 EXTERNAL SPEAKER 4 audio filters; headphone jack; can connect to 2 transceivers. Input impedance: 8Ω Max. input power: 5W



SP-21 EXTERNAL SPEAKER Style and size are matched to the IC-746PRO. Input impedance: 8Ω

Max. input power: 5W



quency stability. Frequency stability: ±0.5 ppm

HM-36 HAND MICROPHONE Same as that supplied.



PS-125 DC POWER SUPPLY Style and size are matched to the IC-746PRO. 13.8V DC, 25A max.



MICROPHONE

Unidirectional, electret microphone for base station operation. [UP/DOWN] switches and a low cut function are available

Icom Inc. 1-1-32, Kami-minami, Hirano-ku, Osaka 547-0003, Japan Phone: +81 (06) 6793 5302 Fax: +81 (06) 6793 0013



CT-17 CI-V LEVEL CONVERTER

For remote transceiver control using a personal computer equipped with an RS-232C port. You can change frequencies, operating mode, etc.



UT-102 VOICE SYNTHESIZER UNIT

Announces operating frequency and mode



SP-23 EXTERNAL SPEAKER 4 audio filters: headphone jack Input impedance: 8Ω Max. input power: 5W

URL: http://www.icom.co.ip/world/index.html

Count on us!

Icom America Inc.

2380 116th Avenue NE Bellevue, WA 98004, U.S.A. Phone: +1 (425) 454-8155 Fax: +1 (425) 454-1509 E-mail: sales@icomamerica.com : http://www.icomamerica.com

Icom Canada

Glenwood Centre #150-6165 Highway 17, Delta, B.C., V4K 5B8, Canada Phone: +1 (604) 952-4266 Fax :+1 (604) 952-0090
E-mail: info@icomcanada.com
URL: http://www.icomcanada.com

Icom (Australia) Pty. Ltd.

Unit 1 / 103 Garden Road, Clayton, VIC 3168 Australia Phone: +61 (03) 9549 7500 : +61 (03) 9549 7505 l : sales@icom.net.au : http://www.icom.net.au

Icom New Zealand

146A Harris Road Fast Tamaki Auckland, New Zealand Phone: +64 (09) 274 4062 Fax: +64 (09) 274 4708 E-mail: inquiries@icom.co.nz : http://www.icom.co.nz

Icom (Europe) GmbH

Communication Equipment Himmelgeister Str. 100. D-40225 Düsseldorf, Germany Phone : +49 (0211) 346047 Fax : +49 (0211) 333639 E-mail : info@icomeurope.com : http://www.icomeurope.com

Icom Spain S.L.

Ctra. Rubi, No. 88 "Edificio Can Castanyer" 08190, Sant Cugat del Valles, Barcelona, Spain Phone: +34 (93) 590 26 70 : +34 (93) 589 04 46 E-mail: icom@icomspain.com URL: http://www.icomspain.com

Icom (UK) Ltd.

Unit 9. Sea St., Herne Bay Vill 9, Sea St., Herrie Bay, Kent, CT6 8LD, U.K. Phone: +44 (01227) 741741 Fax: :+44 (01227) 741742 E-mail: info@icomuk.co.uk : http://www.icomuk.co.uk

Icom France s.a.s.

Zac de la Plaine, 1 Rue Brindejonc des Moulinais, BP 45804, 31505 Toulouse Cedex 5, France Fhone: +33 (5) 61 36 03 03
Fax :+33 (5) 61 36 03 00
E-mail:icom@icom-france.com
URL :http://www.icom-france.com

Icom Polska

Sopot, 3 maja 54, Poland Phone : +48 (58) 550 7135 Fax : +48 (58) 551 0484 E-mail : icompolska@icompolska.com.pl : http://www.icompolska.com.p

Asia Icom Inc.

6F No. 68, Sec. 1 Cheng-Teh Road, Taipei, Taiwan, R.O.C. Phone: +886 (02) 2559 1899 Fax: +886 (02) 2559 1874 E-mail: sales@asia-icom.com URL: http://www.asia-icom.com

Beijing Icom Ltd.

10C07, Long Silver Mansion, No.88, Yong Ding Road, Haidian District, Beijing, 100039, China Phone: +86 (010) 5889 5391/5392/5393 : +86 (010) 5889 5395 E-mail : biicom@biicom.com : http://www.bjicom.com

Your local distributor/dealer: